

The therapeutic use of essential oils in the care of cancer patients in chemotherapy: A systematic review

Bruno B. Monteiro-Oliveira, ^{1.4}* Ana Carolina Coelho-Oliveira, ^{1.2} Tatiane S. A. David, ⁴ Adriana T. Brito, ⁴ Ana Carla A. Cruz, ^{3,4} Genice G. Souza, ^{3,4} Laisa L. Paineiras-Domingos⁵

Abstract

Introduction: Chemotherapy is an important therapy in the treatment of cancer. Nausea, vomiting and worsening quality are some adverse effects of chemotherapy. Aromatherapy is an ancient technique that uses essential oils for physical and psychological/emotional improvement and is able to reduce the symptoms of chemotherapy and can be an excellent complementary technique. Objective: The aim of this systematic review was to determine the effects of aromatherapy on the adverse effects of chemotherapy in patients diagnosed with cancer. Methods: A search in three database PubMed, EMBASE and SCOPUS. Five studies that analyzed the use of aromatherapy to evaluate the reduction of the adverse effects of chemotherapy in a cancer patient, published only in English were included. Two reviewers, which independently examined titles and abstracts, identified records through database search and reference screening and irrelevant studies were excluded based in eligibility criteria. Relevant full texts were analyzed for eligibility, and all selected studies were included in this systematic review. Results: Five studies were included in this systematic review. This review suggests that aromatherapy reduces nausea, frequency of vomiting and improves quality of sleep. Conclusion: Aromatherapy is an effective technique to reduce nausea, the frequency of vomiting and improves the quality of sleep of patients diagnosed with cancer and undergoing chemotherapy. However, more randomized clinical trials with a good methodological quality are necessary to confirm the preliminary findings of this systematic review.

Keywords: Aromatherapy, Cancer, Chemotherapy, Integrative and Complementary Practices.

Introduction

According to the Pan American Health Organization (PAHO),¹ the cancer arises from the transformation of normal cells into tumor cells, in a multi-stage process, and can be influenced by several factors, including genetics, ultraviolet radiation, carcinogenic chemicals, infections by certain viruses, bacteria or parasites and also by population aging. The term cancer is used generically for a large group of diseases that can affect any part of the body, with the main characteristic of the rapid creation of abnormal cells that grow beyond their usual limits and invade adjacent parts of the body, known as metastasis.

According to data from the Instituto Nacional de Câncer (INCA) José Alencar Gomes da Silva,² the cancer

- Programa de Pós-Graduação em Fisiopatologia Clínica e Experimental, Instituto de Biologia Roberto Alcântara Gomes, Universidade do Estado do Rio de Janeiro. Rio de Janeiro, RJ, Brazil.
- Departamento de Biofísica e Biometria, Laboratório de Vibrações Mecânicas e Práticas Integrativas, Instituto de Biologia Roberto Alcantara Gomes, Universidade do Estado do Rio de Janeiro. Rio de Janeiro, RJ, Brazil.
- 3. Pós-Graduação em Práticas Integrativas e Complementares, Faculdade Berreza de Araújo. Rio de Janeiro, RJ, Brazil.
- 4. Faculdade Bezerra de Araújo. Rio de Janeiro, RJ, Brazil.
- 5. Departamento de Fisioterapia, Instituto de Ciências da Saúde, Universidade Federal da Bahia. Salvador, Bahia, Brazil.

* Correspondence address:

LAVIMPI, Policlínica Piquet Carneiro Av. Marechal Rondon, 381 Rio de Janeiro, RJ, Brazil. CEP: 20950-003.

E-mail: bessa.oliveira@gmail.com

ORCID: https://orcid.org/0000-0003-3000-198X

BJHBS, Rio de Janeiro, 2021;20(1):36-45 DOI: 10.12957/bjhbs.2021.59744 Received on 10/11/2020. Approved on 04/26/2021.

is the main public health problem in the world and is already among the top four causes of premature death (before the age of 70) years of age) in most countries. A worldwide estimate for the year 2018 shows that 18 million new cases of cancer occurred worldwide, accounting for approximately 9.6 million deaths in 2018.1 It already counts among the four main causes of premature death (before the age of 70). Cancer incidence and mortality are increasing worldwide, partly due to aging and population growth.² There is also a transition of the main types of cancer observed in developing countries, with a decline in the types of cancer associated with infections and an increase in those associated with the improvement of socioeconomic conditions with the incorporation of habits and attitudes associated with urbanization (sedentary lifestyle, inadequate nutrition, among others).

Antineoplastic chemotherapy is still the most frequent treatment of choice for the treatment of malignant neoplasms, which can be associated with radiotherapy, surgery, among others.³ Chemotherapeutics are drugs considered cytotoxic (toxic to cells) or cytostatic (inhibit cell division and consequently their reproduction). Although one of the most common forms of treatment for cancer, due to the toxicity of the drugs administered and the accumulation of toxicity due to repeated administrations, chemotherapy can have several concomitant adverse effects on the patient, including fatigue, nausea and depression, and some form of adverse health impact.⁴

Symptoms of nausea and vomiting induced by chemotherapy (SNVC) are the most common and poorly controlled, and can result in multiple physiological consequences, in addition to impacting quality of life (QOL) and patient compliance with treatment.⁵

Lima et.al.6 reported that the World Health Organization (WHO) has been encouraging, since the 1980s, the use of complementary therapy practices, as well as encouraging the integration of Traditional Chinese Medicine (TCM) into national health systems. Together with this, from 2006 onwards Brazil became part of the group of countries that have national tradicional medicine policies, with the approval of the National Policy of Integrative and Complementary Practices in Health (NPICPH) in Sistema Único de Saúde (SUS). According to the Ministry of Health, Integrative and Complementary Practices (ICP) are treatments that use therapeutic resources based on traditional knowledge, aimed at preventing various diseases such as depression and hypertension.⁷ In some cases, they can also be used as palliative treatments in some chronic diseases, in which cancer can be included. Cancer is often considered a chronic disease and is treated palliative, with no therapeutic possibility of cure. Scientific evidence has shown the benefits of integrated treatment between conventional medicine and ICP. Brazil is a world reference in the use of ICP in primary care, investing in prevention and health promotion in order to prevent people from becoming ill. In addition, when necessary, ICP can also be used to relieve symptoms and treat people who already have some type of illness. As ICP can be considered: TCM; Apitherapy; Aromatherapy; Art Therapy; Ayurveda; Biodanza; Bioenergetics; Family constellation; Chromotherapy; Circular dance; Geotherapy; Hypnotherapy; Homeopathy; Laying on of hands; Anthroposophical medicine/anthroposophy applied to health; Meditation; Naturopathy; Osteopathy; Ozone therapy; Medicinal plants - phytotherapy; Chiropractic; Reflexotherapy; Reiki; Shantala; Integrative Community Therapy; Flower therapy; Social thermalism/crenotherapy; Yoga.

Aromatherapy comes from the Greek "arôma" (aroma, odor) and "therapia" (therapy, cure). In this practice essences are used essential oils (EO) from aromatic parts of medicinal plants. The term aromatherapy was created by the chemical engineer and researcher from Lyon, France - René Maurice Gattefossé in 1935, he was the first to establish the relationship between the activities and structures of EO.

Aromatherapy is a secular therapeutic practice that consists of the intentional use of volatile concentrates extracted from vegetables, EO - in order to promote or improve health, well-being and hygiene. In the 1930s, France and England started to adopt and research the therapeutic use of EO. Aromatherapy is recognized by the US National Institutes of Health as a complementary and alternative medicine, and is considered very safe, in addition to a cheap practice.8 In Brazil, aromatherapy is recognized as an integrative and complementary practice with wide individual and/or collective use, being practiced in a multidisciplinary way, which include health professionals such as nurses, psychologists, physiotherapists, doctors, veterinarians, holistic therapists, naturists, and others. It is used in different sectors of the area to assist in a complementary way to establish the individual's physical and/or emotional balance.9

Considering that aromatherapy uses EO extracted from the flowers, leaves, or roots of several natural plants, it is important to note that this PICS is a safe, non-invasive approach, and can be easily self-administered. The absorption of oils into the skin by massage is effective in reducing anxiety and depression due to muscle and psychological relaxation caused in patients, including patients undergoing cancer treatment. In

Aromatherapy massage is an effective intervention in cases of neuropathic pain, also one of the most common effects related to the use of chemotherapy. ¹² Several existing studies have combined aromatherapy with reflexology to improve treatment and effectiveness. ¹³

According to a controlled pilot study carried out by the Oncology Nursing Society, which evaluated the viability and preliminary effects of massage and inhalation aromatherapies on evidence-based practices in the prevention, management and treatment of acute nausea/vomiting induced by chemotherapy, the severity of nausea was significantly lower in the aromatherapy groups for massage and inhalation than in the control group. The incidence of nausea was also reduced in the aromatherapy groups. Which implies



in practice that non-pharmacological approaches are recommended for the management of CINV.¹⁴

Methods

The methods of this review were prespecified in a protocol that was registered under number CRD42020206485, with the PROSPERO International Prospective Register of Systematic Reviews (PROSPERO)¹⁵ and was followed the Preferred Reporting Items for Systematic Reviews and Meta-Analysis (PRISMA) guidelines.¹⁶

Eligibility Criteria.

Inclusion criteria: To be included in this review, publications must meet the research criteria and investigate the effects of EO on patients diagnosed with cancer and under chemotherapy, only randomized clinical trial (RCT), regardless of the year of publication. A flowchart (Figure 1), based on the PRISMA analysis, shows the steps in the selection of the complete articles analyzed in this review 16.

Exclusion criteria: Exclusion criteria allowed the elimination of unnecessary publications. Papers were excluded if: (i) published in a language other than English; (ii) with findings not related to cancer patient under chemotherapy; (iii) did not use essential oils; (iv) replies, cohort, editorials, short communications, letters book, abstracts or reviews (v) be conducted with animal.

Search methods for the identification of relevant studies.

The searches were carried out in the following electronic databases: Pubmed, EMBASE and SCOPUS on July 7, 2020 and the search string was ((aromatherapy) AND (chemotherapy) AND (cancer)).

The keywords used in the search were defined based on the PICOS strategy,¹⁷ focus on cancer patients under chemotherapy (Participants) receiving essential oil (Intervention), control group, placebo or any type of comparison (Comparison), all reported outcomes (Outcomes) and only RCT (Study desing). This strategy allowed to consider all the relevant publications to the studied population.

All duplicates references were removed. The review was conducted following four phases: (i) records were identified through database search and reference screening (Identification), (ii) two reviewers (B, AC) independently examined titles and abstracts and irrel-

evant studies were excluded based in eligibility criteria (Screening), (iii) relevant full texts were analyzed for eligibility (Eligibility), and all relevant studies were included in the systematic review and (iv) the disagreement was resolved by a third reviewer (PD). The same researchers were responsible for data extraction from the included studies. Data regarding study information (author, year and country), population (sample size, age and sex), study design, protocol, prescription, EO and results were extracted.

To assess the level of evidence for each publication was used the National Health and Medical Research Council (NHMRC)¹⁸ as showed in the Figure 2.

To assess the risk of bias in the articles included, the Cochrane Collaboration tool was used. ¹⁹ Two reviewers used the tool to assess the risk of bias (B, AC) and the third researcher was used to resolve disagreements (PD) (Figure 3).

Results

A total of 165 studies were identified through a database search and, after the removal of 73 duplicates, 92 studies were identified. During the screening process, 61 publications were excluded for not being related to the research question, and the full text of 31 studies was reviewed in detail. After careful analysis, 26 studies were excluded (24 review articles, 2 published in a language other than English). Finally, 5 studies were included in the systematic review. The figure 1 shows the process summarized.

The objectives, the characteristics of the participants, the results and the level of evidence of the selected articles are in Table 1. The level of evidence ¹⁸ of the five studies included in the current review were considered LE.II.

Some variables included in the RCT selected were assesed by relevant instruments such as: (i) pain and nausea score, by the Visual-Analog Scale (VAS),⁵ the Rhodes Index of Nausea and Vomiting²² and the Pediatric Nausea Assessment Tool (PeNAT);⁸ (ii) frequency of vomiting, by the Visual-Analog Scale (VAS),⁵ (iii) quality of life , by the Health-related quality of life (HRQoL) profile and The European Organisation for Research and Treatment of Cancer Quality of Life Group (EORTC QLQ-C30 scores),⁵ (iv) Nutritional status,²⁰ (v) General perception on aromatherapy,²⁰ (vi) sleep quality, by the Pittsburgh Sleep Quality Index,²¹ (vii) different symptoms, by the Edmonton Symptom Assessment Scale-Revised,²¹ (viii) Final evaluation of aromatherapy.²¹

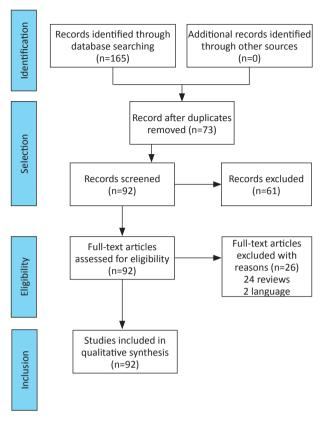


Figure 1. PRISMA flow diagram of the literature selection process

Authorship: Bessa, BMO (2020).

Considering the use of EO, three works 5,8,20 reported the effects of ginger oil, and this was the most used, one work 21 reported the use of EO in synergy, the authors used peppermint, lavender and chamomile oils and one work 22 reported the effects of peppermint oil.

Two works^{5,20} reported the used of aromatherapy necklace, one work²¹ reported the use of diffusor at night in patient's room at hospital, one work reported²² the use of tissue paper attached to the collar of patient's clothes by a pin and one work⁸ reported the use of EO in a cotton ball for each patient in a capped urine sample with three deep breaths of the cup essence.

Discussion

This systematic review aims to assess the effects of use the EO on patients diagnosed with cancer and under chemotherapy. After analyzing the included references, and considering their limitations, the results suggest that EO can be effective in treating cancer patients by helping to reduce the side effects of chemotherapy.

Effects on nausea score and on frequency of vomiting

Authors found improvements in nausea and the frequency of vomiting with the use of EO. The EO most used due to their antiemetics and antispasmodics in

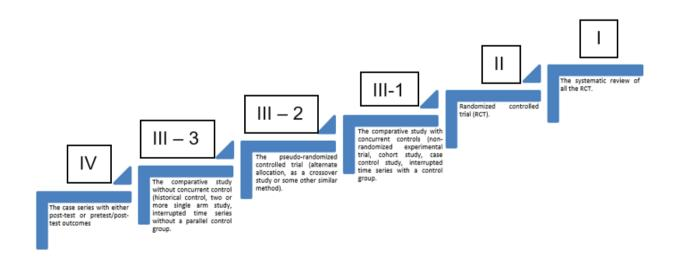


Figure 2. Level of evidence (National Health and Medical Research Council Hierarchy of Evidence) Authorship: Paineiras-Domingos, LL (2021).



the gastric lining and in the colon are mint (Mentha spicata) Ginger (Zingiber officinale), and peppermint (Mentha piperita). Mapp et al., 23 reported significant improvements in nausea, assessed using the Baxter Retching Faces pictorial scale, in a patient undergoing chemotherapy after using peppermint OE compared to the group that used a moist unscented towel. In the review by Awoyama et al.,24 it has been reported that ginger oil was able to reduce the adverse effects of nausea and vomiting from chemotherapy, especially in the acute phase, in adult cancer patients. Lua, et al.5 reported used ginger oil, presented a significant result in relation to the symptoms of nausea and vomiting after inhalation and in the work of Eghbali, et al.,22 which used the essential oil of peppermint, also showed significant results in breaking nausea and vomiting in conjunction with post-chemotherapy medication. Very close results found in the review except for the work of Evans et al.,8 also used Ginger oil, however, unlike the other studies, it did not show significant results in relation to reducing the nausea of the participants.

Effects on quality of life

The effects of aromatherapy to improve quality of life on adverse chemotherapy symptoms in patients diagnosed with cancer are limited, but some studies have reported improvements in quality of life in can-

cer patients when aromatherapy is combined with massage or another relaxation technique. Stringer J et al.25 applied a single massage therapy session (using EO and without) reported the increase in physiological and psychological well-being of patients undergoing intensive chemotherapy safely in both groups compared to the control group. Ovayolu O et al.26 reported improvements in quality of life in a patient diagnosed with cancer after treatment with massage with and without aromatherapy and the improvement was most notable in the group that received aromatherapy massage. Ho SSM²⁷ reported that all individuals had a positive experience with aromatherapy massage and had the following benefits: general comfort, relaxation, pain reduction, muscle tension, lymphedema and numbness, improved sleep, energy level, appetite, mood in addition to physical dimensions and psychological.

Effects of quality of sleep

Hamzeh S *et al.*, 2020²⁸ reported significant improvements after using lavender and peppermint EO in the sleep quality of patients, assessed by PSQI) with cancer after 7 days of treatment compared to the control group. Three drops of the EO were used on a cotton ball and fixed on the patient's collar for 20 minutes. In the study by Ozkaraman *et al.*²⁹ reported that the use of lavender oil reduced the PSQI score before and

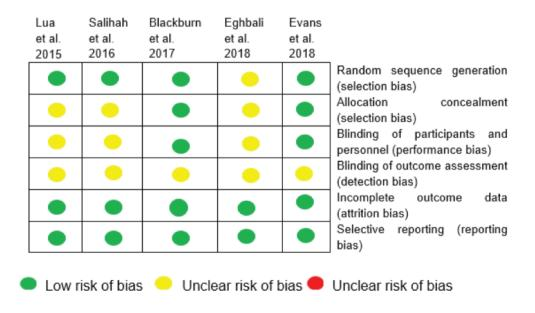


Figure 2. Risk of bias summary: authors assessment for each risk of bias criterion Authorship: Paineiras-Domingos, LL (2021).

tudies
selected st
s of the s
acteristic
he chara
otion of 1
. Descrip
Table 1

Reference / Country	Population (n)	Study design	Protocol	Prescription	Essential oil	Variables Evaluated	Results	LE
Lua, P. L., <i>et al</i> . 2015 Malaysia	N= 60 Group 1 = 30 ginger fragrance oil (pla- cebo) Females = 30 Age 45.9 ± 9.5 years Group 2 = 30 Ginger essential oil Females = 30 Age 48.7 ± 8.9 years	Single-blind, controlled, randomized cross-over study	The study was divided into two phases, with the use of the necklace, for 5 days each and a wash-out period of 2 weeks, after which the groups were crossed.	An aromatherapy necklace was given to the patients to wear it for five days during day and night. The necklace was hang around their neck, and placed approximately 20 cm from their nose. On each day, patients were asked to hold the necklace just under their nose and breathe in deeply at least three times a day for at least three periods of two minutes duration, even if they did not have symptoms. This aromatherapy necklace was filled with either two drops of ginger essential oil or ginger fragrance oil (placebo)	Ginger	VAS nausea score, Frequency of vom- iting HRQoL profile (EO- RTC QLQ-C30 scores)	The VAS nausea score was significantly lower after ginger essential oil inhalation compared to placebo during acute phase but not sustained for overall treatment effect. There was no significant effect of aromatherapy on vomiting. A statistically significant change from baseline for global health status was detected after ginger essential oil inhalation.	=
Salihah, N., et al. 2016 Malaysia	N = 60 Group 1 = 30 Ginger FO (placebo) Females = 30 Age 45.9 ± 9.5 years Group 2 = 30 Ginger EO Females = 30 Age 48.7 ± 8.9 years	A single-blind, randomized, placebo-controlled, crossover study	The study was divided into two phases, with the use of the necklace, for 5 days each and a wash-out period of 2 weeks, after which the groups were crossed	Patients were asked to wear an aromatherapy necklace containing either two drops of ginger or ginger fragrance oil fragrance-matched placebo.	Ginger	Nutritional status General perception on aromatherapy	Energy intakes were significantly higher after patients were treated with ginger EO than ginger FO at day 3 and day 5. Significant improvements in energy intake were also observed over time reaching almost 90% of the energy requirement 5 days' post-chemotherapy. Inhaled aromatherapy using ginger EO was rated marginally more helpful than the ginger FO.	=



anxiety, and well-being. significantly increased statistically significant anti-nausea/vomiting scores, aromatherapy decreased the overall appetite, depression, nausea and vomiting in the acute phase of All subscales demon-PSQI. PSQI subscale reduced the weekly benefit from aroma-ESASr score points. strated a reduction in ESASr score with changes showing a drowsiness, lack of sleep duration and six symptom score aromatherapy with therapy: tiredness, drugs, can reduce The study showed peppermint essenthe use of routine tial oil, along with sleep quality and decreased sleep Nausea and Vomiting that the use of chemotherapy. Aromatherapy Aromatherapy disturbances. average Final evaluation of Pittsburgh Sleep Rhodes Index of aromatherapy Quality Index ESASr Peppermint Peppermint Chamomile A diffuser with an essential oil Lavender place within the patient room user automatically turned off about eight hours later. Doors sue paper and it was attached mally for 20 minutes, and this or the placebo was placed in a predetermined, measured standardized for each patient. were entering and exiting the used and continued until the to ensure that diffusion was by a single patient and were oil were poured over the tisto the collar of the patient's Diffusion began during 9 pm solution ran dry and the difthree times a day (morning, rounds, with eight drops of diffusion except when staff 100% peppermint essential clothes by a pin. They were the essential oil or placebo normal saline or 100% pepin the control group used a a package containing 20 ml permint EO), a tissue paper then asked to breathe northe completion of the trial. each participant was given dropper bottle (containing procedure was performed All bottles were used only noon, and night). Patients and pin. The intervention group used two drops of offered to the patient at were kept closed during Rose water was used Table 1. Description of the characteristics of the selected studies (continued) essential oils: lavender, chamomile, or The patients were has been changed crossover, washout given a choice of The essential oil as the placebo. three different peppermint. every week. Randomized, trial RCT Intervention group Age 45.74±9.92 Age 47.89±9.5 Females = 100 Control group Female= 22 Male= 28 N = 100N = 502years N = 50N= 50 years et al. (2018). Eghbali, M., Blackburn, L., et al. 2017 USA

the peppermint oil during this

specified period.

placebo instead of inhaling

Table 1. Description of the characteristics of the selected studies (continued)

	-		-		į	1		:
ns, Anna $N = 49$ Randomized, Control group - no		Control group - no		Four drops of one EO in a	Ginger	PeNAT	Did not significantly	=
3 groups: double-blind, treatment control		treatment control		cotton ball for each patient in			decrease nausea in	
CG [water] N=10; placebo-controlled group (inhalation	placebo-controlled group (inhalation	group (inhalation		a capped urine sample with			patients.	
-emales = 5 Men = 5 study of the aroma of a		of the aroma of a		three deep breaths of the cup				
Placebo group (inha-		non-fragrant sub-		essence. It was performed				
ation of Johnson's®	stance [water]	stance [water]		before the infusion of chemo-				
baby shampoo N=19 The no treatment		The no treatment		therapy and antiemetics were				
Females = 5 placebo group (inha-		placebo group (inha-		administered.				
Men = 14 lation of the aroma	lation of the aroma	lation of the aroma						
The intervention of a nontherapeutic	of a nontherapeutic	of a nontherapeutic						
group (inhalation of	fragrant substance	fragrant substance						
EO of ginger N=20 [Johnson's® baby	[Johnson's® baby	[Johnson's® baby						
Females = 9	shampoo	shampoo						
Men = 11 The intervention	The intervention	The intervention						
group (inhalation of	group (inhalation of	group (inhalation of						
the aroma of essen-	the aroma of essen-	the aroma of essen-						
tial oil of ginger.	tial oil of ginger.	tial oil of ginger.						

after chemotherapy and reduced anxiety values after compared to tea tree and placebo. Three drops of EO (lavender or tea tree) were placed on a piece of cotton that was positioned about 25 centimeters below each patient's nose. Some authors have reported improvements in sleep quality after combining aromatherapy and massage. In the work Soden *et al.*³⁰ reported significant improvements in the group that received lavender oil massage that received thirty minute back massage weekly for four weeks and in a more recent study, Blackburn *et al.*²¹ reported that aromatherapy improves sleep quality assessed by PSQI in a patient with a recent diagnosis of acute leukemia.

Conclusion

In conclusion, the work evaluated the effect of aromatherapy on the adverse effects of chemotherapy in cancer patients and the treatment was efficient in reducing nausea and the frequency of vomiting and improving the quality of sleep in this population.

The strength of this review is to demonstrate the effectiveness and beneficial and positive effects that patients diagnosed with cancer and undergoing chemotherapy can have with the use of aromatherapy.

Conflict of interest

The authors have no conflicts of interest to declare.

Acknowledgments

The authors of this study are so thankful to Conselho Nacional de Desenvolvimento Científico e Tecnológico (CNPq), Fundação Carlos Chagas filho de Amparo a Pesquisa do Estado do Rio de Janeiro (FAPERJ) and Coordenação de Aperfeiçoamento de Pessoal de Nível Superior (CAPES).

References

Authorship: The authors (2020)

- OPAS/OMS Brasil. Câncer [Internet]. Folha informativa Câncer. 2018 [cited 2020 Aug 19]. Available from: https://www.paho.org/bra/index.php?option=com_content&view=article&id=5588:folha-informativa-cancer<emid=1094
- Instituto Nacional de Câncer José Alencar Gomes da Silva. Estimativa 2020 : incidência de câncer no Brasil / Instituto Nacional de Câncer José Alencar Gomes da Silva. Instituto Nacional de Cancer. 2019. 120 p.
- Gurgel IO, Sá PM de, Reis PED dos, et al. Prevalence of integrative and complementary practices in patients undergoing antineoplastic chemotherapy. Cogitare Enfermagem [Internet]. 2019 Sep 19;24:1–13. Available from: https://revistas.ufpr.br/cogitare/article/view/64450
- Khiewkhern S, Promthet S, Sukprasert A, et al. Effectiveness of Aromatherapy with Light Thai Massage for Cellular Immunity Improvement in Colorectal Cancer Patients



- Receiving Chemotherapy. Asian Pacific Journal of Cancer Prevention [Internet]. 2013 Jun 30;14(6):3903–7. Available from: http://koreascience.or.kr/journal/view.jsp?kj=POCPA9&py=2013&vnc=v14n6&sp=3903
- Lua PL, Salihah N, Mazlan N. Effects of inhaled ginger aromatherapy on chemotherapy-induced nausea and vomiting and health-related quality of life in women with breast cancer. Complementary Therapies in Medicine [Internet]. 2015;23(3):396–404. Available from: http://dx.doi.org/10.1016/j. ctim.2015.03.009
- Felipette Lima J, Ceolin S, Knob Pinto B, et al. Uso de terapias integrativas e complementares por pacientes em quimioterapia. Avances en Enfermería [Internet]. 2016 Jan 27;33(3):372–80. Available from: http://revistas.unal.edu.co/index.php/avenferm/ article/view/53363
- Brasil- Ministerio da Saúde. Práticas Integrativas e Complementares: quais são e para que servem [Internet]. Ministério da Saúde. 2020 [cited 2020 Aug 27]. p. 1. Available from: https://www.saude.gov.br/saude-de-a-z/praticasintegrativas-e-complementares
- 8. Evans A, Malvar J, Garretson C, et al. The Use of Aromatherapy to Reduce Chemotherapy-Induced Nausea in Children With Cancer: A Randomized, Double-Blind, Placebo-Controlled Trial. Journal of Pediatric Oncology Nursing. 2018;35(6):392–8.
- Brasil- Ministerio da Saúde. PORTARIA Nº 702, DE 21 DE MARÇO DE 2018, novas práticas na Política Nacional de Práticas Integrativas e Complementares – PNPIC. Journal of Materials Processing Technology. 2018;
- Gnatta JR, Zotelli MFM, Carmo DRB, et al. O uso da aromaterapia na melhora da autoestima. Revista da Escola de Enfermagem da USP [Internet]. 2011 Oct [cited 2020 Sep 22];45(5):1113–20. Available from: www.ee.usp.br/reeusp/
- 11. Wilkinson SM, Love SB, Westcombe AM, et al. Effectiveness of Aromatherapy Massage in the Management of Anxiety and Depression in Patients With Cancer: A Multicenter Randomized Controlled Trial. Journal of Clinical Oncology [Internet]. 2007 Feb 10;25(5):532–9. Available from: http://ascopubs.org/ doi/10.1200/JCO.2006.08.9987
- Izgu N, Metin ZG, Karadas C, et al. Prevention of chemotherapy-induced peripheral neuropathy with classical massage in breast cancer patients receiving paclitaxel: An assessor-blinded randomized controlled trial. European Journal of Oncology Nursing [Internet]. 2019 Jun;40:36–43. Available from: https://linkinghub.elsevier.com/retrieve/pii/ S1462388919300389
- Noh GO, Park KS. Effects of aroma self-foot reflexology on peripheral neuropathy, peripheral skin temperature, anxiety, and depression in gynaecologic cancer patients undergoing chemotherapy: A randomised controlled trial. European Journal of Oncology Nursing [Internet]. 2019 Oct;42:82–9.
 Available from: https://linkinghub.elsevier.com/retrieve/pii/ S1462388919301164
- Zorba P, Ozdemir L. The Preliminary Effects of Massage and Inhalation Aromatherapy on Chemotherapy-Induced Acute Nausea and Vomiting. Cancer Nursing [Internet]. 2018;41(5):359–66. Available from: http://journals.lww. com/00002820-201809000-00002
- Pacheco RL, Latorraca C de OC, Martimbianco ALC, Pachito DV, Riera R. PROSPERO: base de registro de protocolos de revisões sistemáticas. Estudo descritivo. Diagnóstico & Tratamento [Internet]. 2018;23(3):101–4. Available from: http://docs.bvsalud. org/biblioref/2019/01/969297/rdt_v23n3_101-104.pdf

- 16. Liberati A, Altman DG, Tetzlaff J, et al. The PRISMA statement for reporting systematic reviews and meta-analyses of studies that evaluate healthcare interventions: explanation and elaboration. BMJ [Internet]. 2009 Dec 4;339(jul21 1):b2700– b2700. Available from: http://www.bmj.com/cgi/doi/10.1136/ bmj.b2700
- 17. Costantino G, Montano N, Casazza G. When should we change our clinical practice based on the results of a clinical study? The hierarchy of evidence. Internal and Emergency Medicine [Internet]. 2015 Sep 10 [cited 2020 Jul 7];10(6):745–7. Available from: https://pubmed.ncbi.nlm.nih.gov/25860505/
- Merlin T, Weston A, Tooher R, Australian Government. NHMRC additional levels of evidence and grades for recommendations for developers of guidelines. BMC Medical Research Methodology. 2009;9(34):1–23.
- Higgins JPT, Altman DG, Gotzsche PC, et al. The Cochrane Collaboration's tool for assessing risk of bias in randomised trials. BMJ [Internet]. 2011 Oct 18;343(oct18 2):d5928–d5928.
 Available from: http://www.bmj.com/cgi/doi/10.1136/bmj.d5928
- Salihah N, Mazlan N, Lua PL. The effectiveness of inhaled ginger essential oil in improving dietary intake in breast-cancer patients experiencing chemotherapy-induced nausea and vomiting. Focus on Alternative and Complementary Therapies. 2016;21(1):8–16.
- Blackburn L, Achor S, Allen B, et al. The effect of aromatherapy on insomnia and other common symptoms among patients with acute leukemia. Oncology Nursing Forum. 2017;44(4):E185–93.
- 22. Eghbali M, Varaei S, Hosseini M, et al. The effect of aromatherapy with peppermint essential oil on Nausea and vomiting in the acute phase of chemotherapy in patients with breast cancer. Journal of Babol University of Medical Sciences. 2018;20(9):66–71.
- 23. Mapp C, Hostetler D, Sable J, et al. Peppermint Oil: Evaluating Efficacy on Nausea in Patients Receiving Chemotherapy in the Ambulatory Setting. Clinical Journal of Oncology Nursing [Internet]. 2020 Apr 1 [cited 2020 Sep 8];24(2):160–4. Available from: http://cjon.ons.org/cjon/24/2/peppermint-oil-evaluating-efficacy-nausea-patients-receiving-chemotherapy-ambulatory
- 24. Awoyama BM, Carnevali LC, Chamusca G, et al. EFEITO ANTIEMÉTICO DO GENGIBRE (ZINGIBER OFFICINALE ROSCOE) EM PACIENTES EM QUIMIOTERAPIA. 2019;4(3):37–44.
- Stringer J, Swindell R, Dennis M. Massage in patients undergoing intensive chemotherapy reduces serum cortisol and prolactin. Psycho-Oncology [Internet]. 2008 Oct;17(10):1024– 31. Available from: http://doi.wiley.com/10.1002/pon.1331
- 26. Ovayolu Ö, Seviğ Ü, Ovayolu N, et al. The effect of aromatherapy and massage administered in different ways to women with breast cancer on their symptoms and quality of life. International Journal of Nursing Practice [Internet]. 2014 Aug 1 [cited 2020 Sep 22];20(4):408–17. Available from: https:// pubmed.ncbi.nlm.nih.gov/25157942/
- 27. Ho SSM, Kwong ANL, Wan KWS, et al. Experiences of aromatherapy massage among adult female cancer patients: A qualitative study. Journal of Clinical Nursing [Internet]. 2017 Dec;26(23–24):4519–26. Available from: http://doi.wiley. com/10.1111/jocn.13784
- 28. Hamzeh S, Safari-Faramani R, Khatony A. Effects of Aromatherapy with Lavender and Peppermint Essential Oils on the Sleep Quality of Cancer Patients: A Randomized Controlled Trial. Evidence-Based Complementary and Alternative

Bruno Bessa Monteiro-Oliveira et al. • Essential oils in the effects of chemotherapy

- Medicine [Internet]. 2020 Mar 25 [cited 2020 Sep 8];2020:1–7. Available from: /pmc/articles/PMC7132346/?report=abstract
- 29. Ozkaraman A, Dügüm Ö, Özen Yılmaz H, et al. Aromatherapy: The Effect of Lavender on Anxiety and Sleep Quality in Patients Treated With Chemotherapy. Clinical Journal of Oncology Nursing [Internet]. 2018 Apr 1;22(2):203–10. Available from:
- http://cjon.ons.org/cjon/22/2/aromatherapy-effect-lavender-anxiety-and-sleep-quality-patients-treated-chemotherapy
- Soden K, Vincent K, Craske S, et al. A randomized controlled trial of aromatherapy massage in a hospice setting. Palliative Medicine [Internet]. 2004 Mar 8;18(2):87–92. Available from: http://journals.sagepub.com/doi/10.1191/0269216304pm874oa